





Zosma[™] M Pro 490-510W

High Efficiency Bifacial Dual Glass Mono Module



Bifacial technology enables additional energy harvesting from rear side (up to 30%)



Excellent low irradiance performance



Better light trapping and current collection to improve module power output and reliability



Industry-leading, lowest thermal coefficient



Optimized electrical design and lower operating current for reduced hot spot loss and better temperature



Certified to withstand 2400 Pa of wind load and 5400 Pa of snow load




100% triple EL test, which greatly reduces the hidden cracks rate

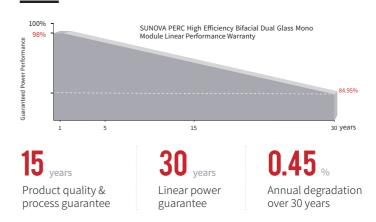
PERFORMANCE INSURANCE



* Optional performance warranty insurance. Please contact our local sales representatives for more information.



LINEAR PERFORMANCE WARRANTY



COMPREHENSIVE CERTIFICATES



IEC61215/IEC61730/IEC61701/IEC62716/ IEC62804/IEC60068/UL61730

- ISO 9001: Quality Management System
- ISO 14001: Environmental Management System Standard
- ISO 45001: International Occupational Health and Safety Assessment System Standard
- SA 8000: 2014 Social Accountability Management System

Different markets have different certification requirements.
Also, the products are under rapid innovation.
Please confirm the certification status with regional sales representatives.

ELECTRICAL CHARACTERISTICS



Model of modules	SS-BG490-66MDH		SS-BG495-66MDH		SS-BG500-66MDH		SS-BG505-66MDH		SS-BG510-66MDH	
	STC	NOCT								
${\rm Maximum\ power}-{\rm P}_{\rm mp}({\rm W})$	490	365	495	369	500	373	505	376	510	380
Open-circuit voltage — V_{oc} (V)	45.25	42.71	45.34	42.80	45.43	42.88	45.54	42.99	45.61	43.05
Short-circuit current $- I_{sc}(A)$	13.71	11.08	13.78	11.13	13.85	11.19	13.95	11.27	14.06	11.36
Maximum power voltage $-$ V _{mp} (V)	37.27	34.89	37.34	34.96	37.41	35.02	37.53	35.13	37.62	35.22
Maximum power current — $\mathrm{I_{mp}}\left(\mathrm{A}\right)$	13.15	10.46	13.26	10.55	13.37	10.64	13.46	10.71	13.56	10.79
Module efficiency $-\eta_m$ (%)	20.64		20.85		21.06		21.27		21.48	

STC (Standard Testing Conditions): Irradiance 1000W/m², Cell Temperature 25 $^{\circ}\text{C}$, Spectra at AM1.5

NOCT (Nominal Operating Cell Temperature): Irradiance 800W/m², Ambient Temperature 20°C , Spectra at AM1.5, Wind at 1m/s

ELECTRICAL CHARACTERISTICS WITH DIFFERENT POWER BIN (REFERENCE TO 13.5% IRRADIANCE RATIO)

					-
Maximum power — P _{mp} (W)	536	542	547	553	558
Open-circuit voltage — V_{oc} (V)	45.25	45.34	45.43	45.54	45.63
Short-circuit current $-I_{sc}(A)$	15.01	15.08	15.16	15.27	15.34
Maximum power voltage $-$ V _{mp} (V)	37.27	37.34	37.41	37.53	37.60
Maximum power current $-$ I _{mp} (A)	14.39	14.51	14.63	14.73	14.85

STRUCTURAL CHARACTERISTICS

Module size (L*W*H)	2094 x 1134 x 35 mm		
Weight	28.5 kg		
Cell	132 cells, PERC Monocrystalline		
Front Glass	2.0mm, Anti-Reflection Coating		
Back Glass	2.0mm, Heat Strengthened Glass		
Frame	Anodized aluminum alloy (Silver/Black)		
Junction box	IP68, 3 bypass diodes		
Output wire	4.0 mm ²		
Wire length	300mm/1200mm/customized		
Connector	MC4 Compatible		
Packing Specification	31 pcs/Pallet; 682 pcs/40'HQ		


OPERATING PARAMETERS

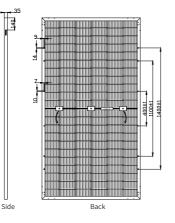
Power tolerance (W)	(0,+5)		
Maximum system voltage (V)	1500		
Maximum rated fuse current (A)	30		
Current operating temperature (°C)	-40~+85 °C		
Mechanical load	5400 Pa / 2400 Pa		

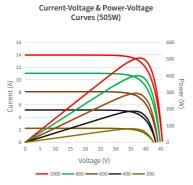
TEMPERATURE RATINGS

Temperature coefficient (P_{max})	-0.33%/°C
Temperature coefficient (V _{oc})	-0.26 %/°C
Temperature coefficient (I_{sc})	+0.06 %/°C
Nominal operating cell temperature	43±2°C

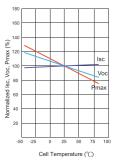
MODULE DIMENSIONS (MM)











* The unmarked tolerance is ±1 mm Length shown in mm



Web: www.sunova-solar.com

E-mail: info@sunova-solar.com

* The technical parameters contained in this datasheet may deviate slightly, Sunova Solar does not guarantee that they are completely accurate. Varying optional data could be for different regions or prices. Please contact commercial people for confirmation. Due to continuous innovation, research and development and product improvement, Sunova Solar active acressives the right to adjust the information in this datasheet at nay time without prior notice. The customer should obtain the latest version of datasheet when signing the contract and make it an integral part of the binding contract signed by both parties. The Chinese (or other language) translation files of this datasheet at for reference only. If there is any inconsistency between the English version and the Chinese version (or other language versions), the English version shall prevail.